


Second Floor SCALE 1:100 Roof Plan SCALE 1:100







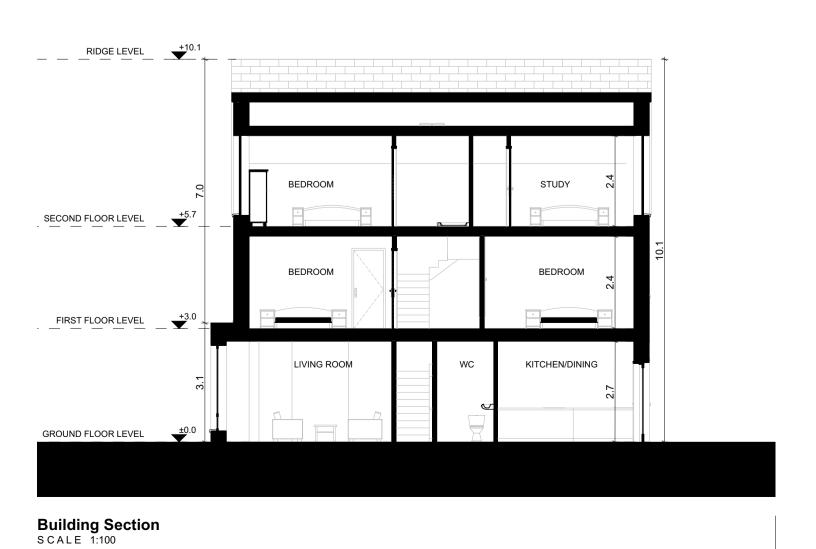
House Type - A1 - Gross Internal Area				
Area Type	Proposed Area	DoHPCLG Area Min.		
Ground Floor	63.0 m <sup>2</sup>			
First Floor	58.15 m <sup>2</sup>			
Second Floor	38.9 m <sup>2</sup>			
Grand Total	160.05 m <sup>2</sup>	120.0 m <sup>2</sup>		
	1			

SCALE 1:100

House Type - A1 - Space Provision & Room Sizes			
Area Type	Proposed Area	DoHPCLG Area Min.	
Aggregate Bedroom Area	63.9 m <sup>2</sup>	43.0 m <sup>2</sup>	
Aggregate Living Area	48.4 m <sup>2</sup>	40.0 m <sup>2</sup>	
Main Living Area	24.8 m <sup>2</sup>	15.0 m <sup>2</sup>	

House Type - A1 - Storage Provision			
Area Type	Proposed Area	DoHPCLG Area Min.	
Storage	8.6 m <sup>2</sup>	6.0 m <sup>2</sup>	

Refer to Site Plan for:	<ul><li>Finished floor levels to survey datum</li><li>Orientation</li><li>Handing of type for each unit</li></ul>



FOR ORIENTATION AND HANDING PLEASE REFER TO SITE PLAN



## Notes

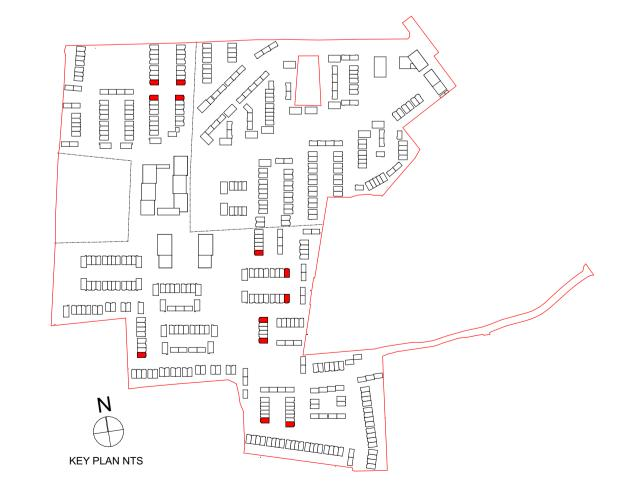
unless otherwise noted.

Do not scale from this drawing. Use figured dimensions only. All errors and omissions to be reported to the Architect. This drawing is to be read in conjunction with relevant consultant's drawings. All dimensions are in millimetres and all levels are in meters to match Datums

This drawing is for planning purposes only and not for construction.

This drawing or design may not be reproduced without permission.

NOTES ON FINISHES:	
ROOF:	TO BE FINISHED IN SLATE OR CONCRETE ROOF TILES IN SELECTED COLOUR OR SIMILAR APPROVED
WALLS:	SELECTED CLAY BRICKWORK WHERE INDICATED OTHERWISE SELECTED SELF-COLOURED RENDER
JOINERY:	ALL WINDOWS AND DOORS, FRAMES AND LEAFS TO BE ALUMINIUM POWDER COATED TO APPROVED COLOUR OR UPVC OR PAINTED TIMBER TO APPROVED COLOUR. OBSCURE GLAZING WHERE INDICATED TO SENSITIVE WINDOWS
RAINWATER GOODS:	GUTTERS, DOWNPIPES AND FIXINGS TO BE uPVC OR ALUMINIUM POWDER COATED TO SELECTED COLOUR TO MATCH ROOF SLATES.





`	,				
RIAI	Planning Application	DAVEY + SMITH			
		ARCHITECTS			
DAVEY+SMITH ARCHITECTS I 13 SEAPOINT BUILDING, 44/45 CLONTARF ROAD, CLONTARF, DUBLIN 3   PH: 01 2447638   EMAIL: info@davey-smith.com   WEB: www.davey-smith.com					
Layout ID:	D2101 - UT15		Scale: 1:100		
Layout ID.			Job No: <b>D2101</b>		
Project: Ashbourne SHD			Series: Planning		

IIS DRAWING TO BE READ IN CONJUNCTION WITH RELEVANT CONSULTANTS DRAWINGS - NOTIFY ARCHITECTS OF ANY DISCREPANCIES - CHECK DIMENSIONS ON-SITE - USE FIGURE DIMENSIONS ONLY - COPYRIGHT RESERVED FOR DAVEY & SMITH ARCHITECTS LTD.

Drawing Name: Type A1 - Proposed Floor Plans, Elevations & Sections